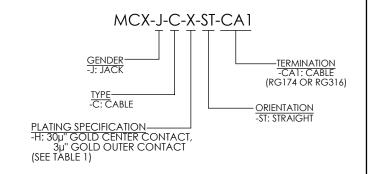
REVISION J

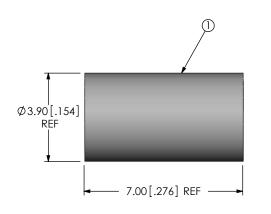
DO NOT SCALE FROM THIS PRINT

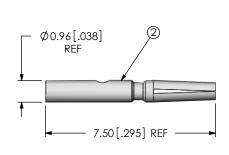


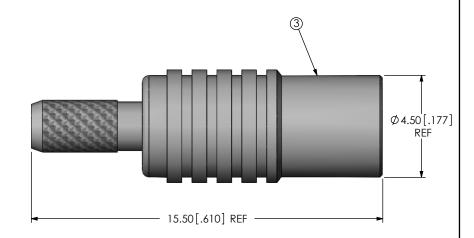
DESIGNED & DIMENSIONED IN MILLIMETERS[INCHES]

TABLE 1		
ITEM	COMPONENT	-H
1	FERRULE	MCX-FER-001-F
2	PIN	MCX-SKT-001-H
3	SUB ASSEMBLY	SUB-MCX-J-C-F-ST-CA1









NOTES:

- 1. (C) REPRESENTS A CRITICAL DIMENSION.
- 2. CENTER CONTACT PUSHOUT FORCE: 10 N [2.25 LB] MIN.
- 3. NOTE DELETED.4. NOTE DELETED.
- 5. PRODUCT TO BE PACKAGED PER PACKAGING STANDARD CO-HD-WI-3040-M.
- 6. NOTE DELETED.
- 7. NOTE DELETED.
- 8. NOTE DELETED.

F:\DWG\MISC\MKTG\MCX-J-C-X-ST-CA1-MKT.SLDDRW

UNLESS OTHERWISE SPECIFIED, DIMENSIONS ARE IN MILLIMETERS [INCHES]. TOLERANCES ARE:

DECIMALS ANGLES
.X: ±0.3 [.01] 5 °
.XX: ±0.13 [.005]

.XX: ±0.13 [.005] .XXX: ±0.051 [.0020]

PROPRIETARY NOTE THIS DOCUMENT CONTAINS INFORMATION CONFIDENTIAL AND PROPRIETARY TO

SAMIEC, INC. AND SHALL NOT BE REPRODUCED
OR TRANSFERRED TO OTHER DOCUMENTS OR
DISCLOSED TO OTHERS OR USED FOR ANY
PURPOSE OTHER THAN THAT WHICH IT WAS
OBTAINED WITHOUT THE EXPRESSED WRITTEN
CONSENT OF SAMIEC, INC.

DRAWING

SHEET SCALE: 6:1

: DO NOT SCAL

SHELL, FERRULE: BRASS CONTACT: COPPER ALLOY DIELECTRIC: PTFE



520 PARK EAST BLVD, NEW ALBANY, IN 47150 PHONE: 812-944-6733 FAX: 812-948-5047 e-Mail: info@SAMTEC.com code: 55322

DESCRIPTION:

MCX STRAIGHT CABLE JACK, RG174 & RG316-50 OHM

wg. NO. MCX-J-C-X-ST-CA1

BY: R MUSSER 02/06/2008 | SHEET 1 OF 2

